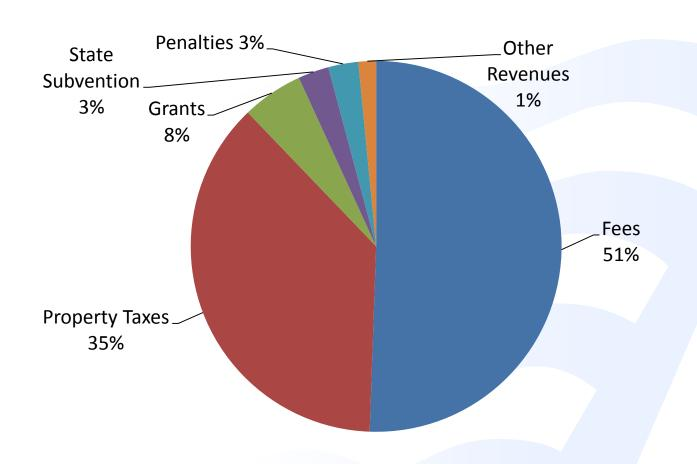




Workshop Agenda

- 1. Welcome/Introductions
- 2. Cost Recovery Background
- 3. Draft Fee Amendments
- 4. Rule Development Schedule
- 5. Comments

Revenue Sources - FYE 2013





Cost Recovery Background

- ➤ District has authority to assess fees to recover the reasonable costs of regulating stationary sources
- Fee revenue falls well short of overall full cost recovery
 - FYE 2010: Cost recovery = 64%
 - FYE 2011: Cost recovery = 67%
 - FYE 2012: Cost recovery = 76%
 - FYE 2013: Cost recovery = 80%
- > Cost recovery gap is filled by county tax revenue





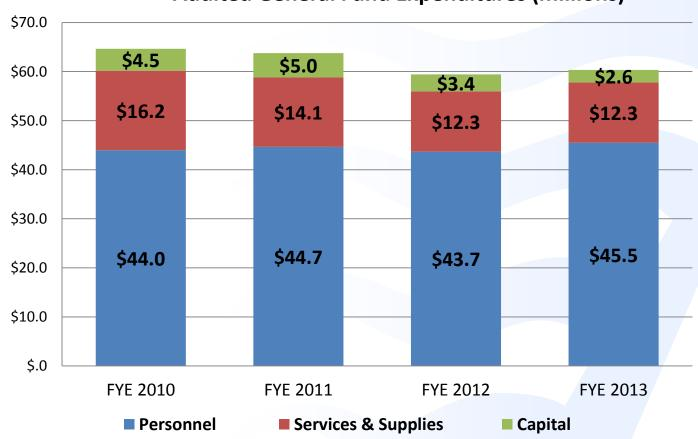
Cost Recovery Policy

- Sets goal of increasing cost recovery to 85% by FYE 2016
- An average 6.4% *overall* annual increase in fee revenue needed to meet cost recovery goal
- Fee amendments will be made in consideration of cost recovery analyses conducted at the fee schedule-level
- District will implement feasible cost containment measures



Trends in Cost Cutting

Audited General Fund Expenditures (millions)







Revenue from Fee Schedule	Change in Fees	Fee Schedules	
Exceeds 95% of costs	2% increase (CPI)	C, G-5, M, N, Q, T,U,V	
85 – 95% of costs	7% increase	B, D, I	
75 – 84% of costs	8% increase	F, G-4	
Less than 75% of costs	9% increase	A, E, G-1, G-2, G-3, H, K, L, P, R, S	

Fees that are administrative in nature (e.g., filing fees, processing fees) are proposed to increase by 3%.



▶ Fee Schedules with 2% increase

• Schedule C: Stationary Containers for the Storage of

Organic Liquids

• Schedule G-5: Petroleum Refinery Flares

• Schedule M: Major Stationary Source Fees

• Schedule N: Toxic Inventory Fees

• Schedule Q: Contaminated Soil & Removal of

Underground Storage Tanks

• Schedule T: Greenhouse Gas Fees

• Schedule U: Indirect Source Fees

• Schedule V: Open Burning Fees



Fee Schedules with 7% increase

• Schedule B: Combustion of Fuel

• Schedule D: Gasoline Transfer at Gasoline Dispensing

Facilities, Bulk Plants & Terminals

• Schedule I: Dry Cleaners

Fee Schedules with 8% increase

• Schedule F: Misc. Sources (storage silos, abrasive blasting)

• Schedule G-4: Misc. Sources (cement kilns, sulfur removal &

coking units, acid manufacturing)



Fee Schedules with 9% increase

• Schedule A: Hearing Board Fees

Schedule E: Solvent Evaporating Sources

• Schedule G-1: Misc. Sources (glass manufacturing, soil remediation)

• Schedule G-2: Misc. Sources (asphaltic concrete, furnaces)

• Schedule G-3: Misc. Sources (metal melting, cracking units)

• Schedule H: Semiconductor and Related Operations

• Schedule K: Solid Waste Disposal Sites

• Schedule L: Asbestos Operations

• Schedule P: Major Facility Review Fees

• Schedule R: Equipment Registration Fees

• Schedule S: Naturally Occurring Asbestos Operations



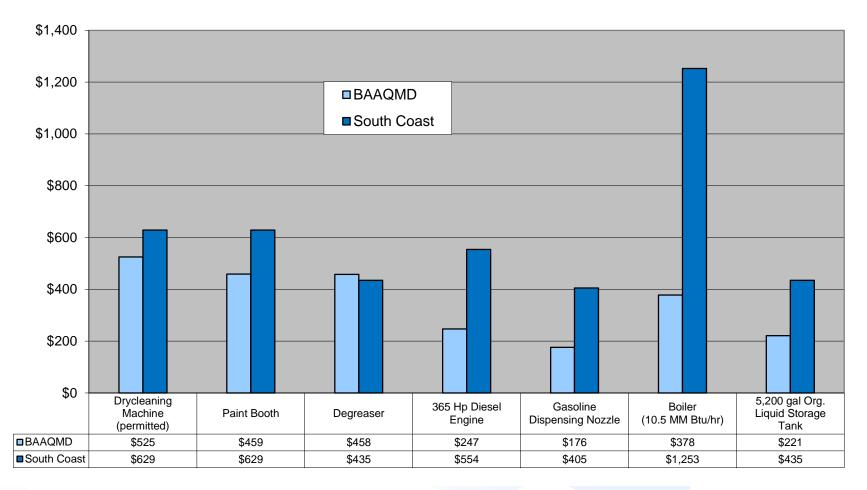
Impact on Small Businesses

➤ Proposed FYE 2015 fee increases:

Facility Type	Facility Description	Fee Increase	Total Fee
Gas Station	10 multi-product gasoline nozzles	\$186	\$2,932
Dry Cleaner (permitted)	One machine: 1,400 lb/yr Perc emissions	\$31	\$556
Dry Cleaner (registered)	One machine: 800 lb/yr VOC emissions	\$14	\$173
Auto Body Shop	One spray booth: 400 gal/yr paint	\$37	\$495
Back-up Generator	One 300 hp engine	\$15	\$262



Bay Area/South Coast AQMD Fee Comparison - FYE 2014





Minor Language Changes

Section 3-405, Fees Not Paid

Language added to clarify that late fees are <u>not</u> additive

Schedule P, Major Facility Review (MFR) Fees

Language added to clarify MFR fee calculation



Rule Development Schedule

- **≻** February 18, 2014
 - Public workshop
- **≻** February 28, 2014
 - Written comments due
- > March 26, 2014
 - Budget & Finance Committee briefing
- > April 16, 2014
 - Board of Directors first public hearing to receive testimony only
- > June 4, 2014
 - Board of Directors second public hearing to consider adoption
- > July 1, 2014
 - Proposed effective date of fee amendments





Comments

> Please provide comments by Friday, February 28th to:

Joe Slamovich
Bay Area Air Quality Management District
939 Ellis Street
San Francisco, CA 94109

jslamovich@baaqmd.gov (415) 749-4681